

SPECIFICATIONS

MECHANICAL

Mechanical Life:10,000 operation cycles.

Operation Force:350gf.

Operation Temperature Range:-20°C to +70°C

Storage Temperatuer Range:-40°C to +85°C.

Vibration Test:MIL-STD-202F METHOD 201A.

Frequency10-55-10Hz /1minute.

Directions:X,Y,Z, three mutually

Perpendicular directions.

Time:2 hours each direction.

High reliability.

Shock Test: MIL-STD-202F METHOD 213B.

CONDITION A.

Gravity:50G(peak value). 11msec. Direction and times: 6 sides and 3 times

in each direction.

ELECTRICAL

Electrical Life:10,000 operations min.

Non-Switching Rating:100mA, 50VDC.

Switching Rating:25mA, 24VDC.

Contact resistance: $100m\Omega$ max.

Insulation Resistance:100mΩ min.(500VDC) Dielectric Strength:500VAC / 1minute.

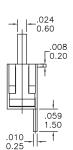
Capacitance:50pF max.

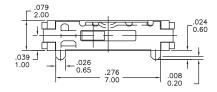
Circuit:1P2T, 1P3T

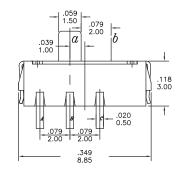
MODEL OPTIONS



SS3-CM

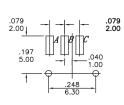








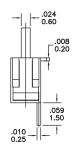
CITCUIT DIAGRAM

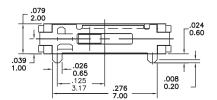


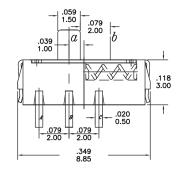
PCB MOUNTING



SS3-CMS

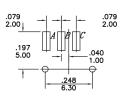








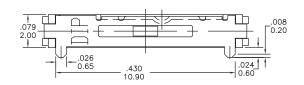
CITCUIT DIAGRAM



PCB MOUNTING

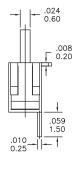
MODEL OPTIONS

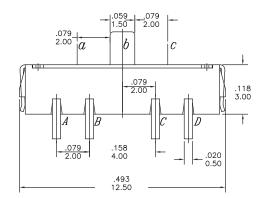


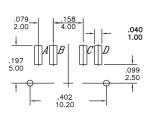




SS4-CM



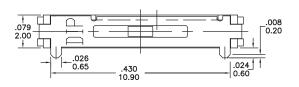




PCB MOUNTING



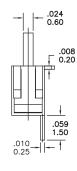


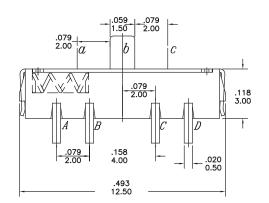


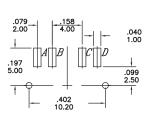


CITCUIT DIAGRAM

SS4-CMS







PCB MOUNTING